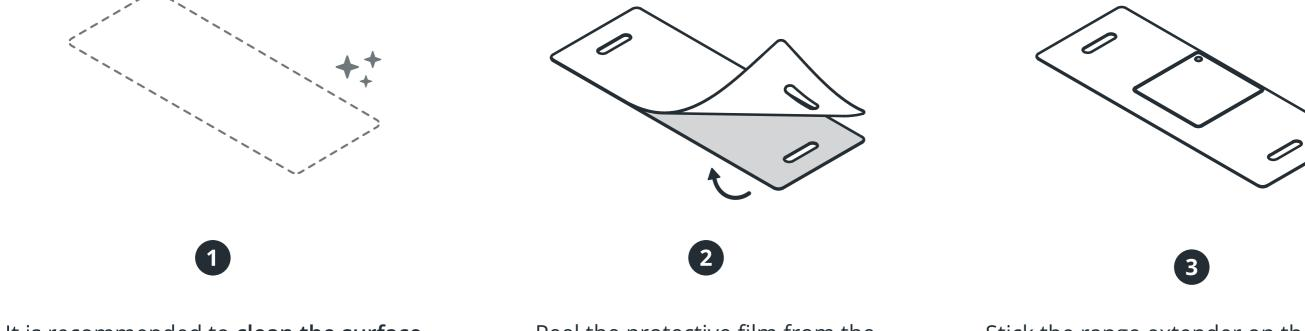
## **Range Extender**



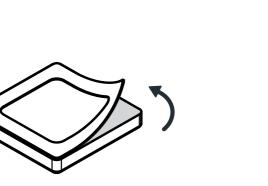
Assembly Instructions

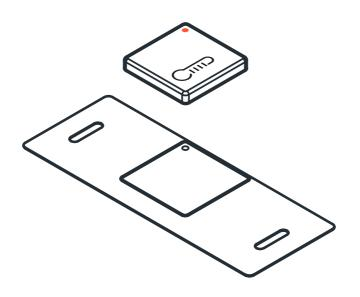


It is recommended to **clean the surface** before installing the range extender.

Peel the protective film from the back of the range extender.

Stick the range extender on the surface where the sensor will be mounted.









Peel the protective film from the back of the sensor.

Orientation matters: Make sure the dot on the sensor is aligned with the dot on the range extender. Place the sensor to the range extender. The installation is now complete.